# Standard 4B+ Horizontal Mailboxes



Note: Salsbury 3600 series standard 4B+ horizontal mailboxes are U.S.P.S. approved to the required security upgrades of USPS-STD-4B+. These mailboxes are approved for replacement and/or retrofit installations. For new construction and major renovations, see 4C horizontal mailboxes on pages 16-31.

# STANDARD 4B+ HORIZONTAL MAILBOXES FRONT LOADING USES • PRIMITY

Made entirely of aluminum, Salsbury 3600 series U.S.P.S. approved standard 4B+ horizontal mailboxes are available in units with standard A doors and larger B doors. Units with standard A doors are available in 3, 4 or 5 doors wide and 5, 6 or 7 doors high. Units with larger B doors are available in 2 doors wide and 5, 6 or 7 doors high. Each aluminum door includes a five (5) pin cylinder cam lock with two (2) keys and a 2'' W x 5/8'' H clear plastic card holder (card included) to identify the tenant's name and/or box number. The mailbox compartments are made of sheet aluminum. Custom engraved placards (#3667) are available as an option upon request. Standard 4B+ horizontal mailboxes feature a durable powder coated finish available in three (3) contemporary colors and are ideal for apartments, condominiums, commercial buildings, colleges and schools and many other applications.

# Current Pricing and Volume Discounts Available at Mailboxes.com!





32

mailboxes.com

SALSBURY

COMMERCIAL MAILBOXES

RES

IDENTIAL



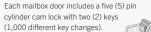


#### STANDARD 4B+ HORIZONTAL MAILBOXES - FRONT LOADING - U.S.P.S. APPROVED

DESCRIPTION	UNIT SIZE (includes trim)	WEIGHT
GH UNITS - 40-3/4" H		
21 A Doors (20 usable on FL)	22-3/4" W x 40-3/4" H x 16-1/2" D	70 lbs.
28 A Doors (27 usable on FL)	29-1/4" W x 40-3/4" H x 16-1/2" D	85 lbs.
35 A Doors (34 usable on FL)	35-3/4" W x 40-3/4" H x 16-1/2" D	100 lbs.
14 B Doors (13 usable on FL)	29-1/4" W x 40-3/4" H x 16-1/2" D	85 lbs.
GH UNITS - 35-1/4" H		
18 A Doors (17 usable on FL)	22-3/4" W x 35-1/4" H x 16-1/2" D	60 lbs.
24 A Doors (23 usable on FL)	29-1/4" W x 35-1/4" H x 16-1/2" D	75 lbs.
30 A Doors (29 usable on FL)	35-3/4" W x 35-1/4" H x 16-1/2" D	90 lbs.
12 B Doors (11 usable on FL)	29-1/4" W x 35-1/4" H x 16-1/2" D	75 lbs.
GH UNITS - 29-3/4" H		
15 A Doors (14 usable on FL)	22-3/4" W x 29-3/4" H x 16-1/2" D	55 lbs.
20 A Doors (19 usable on FL)	29-1/4" W x 29-3/4" H x 16-1/2" D	65 lbs.
25 A Doors (24 usable on FL)	35-3/4" W x 29-3/4" H x 16-1/2" D	75 lbs.
10 B Doors (9 usable on FL)	29-1/4" W x 29-3/4" H x 16-1/2" D	65 lbs.
Custom opgraved door regular	for 3600 sories mailbox doors and parcel locke	rc
	GH UNITS - 40-3/4" H 21 A Doors (20 usable on FL) 28 A Doors (27 usable on FL) 35 A Doors (34 usable on FL) 14 B Doors (13 usable on FL) GH UNITS - 35-1/4" H 18 A Doors (17 usable on FL) 24 A Doors (23 usable on FL) 30 A Doors (29 usable on FL) 12 B Doors (11 usable on FL) 12 B Doors (14 usable on FL) 20 A Doors (19 usable on FL) 25 A Doors (24 usable on FL) 10 B Doors (9 usable on FL) Custom engraved door - regular -	GH UNITS - 40-3/4" H21 A Doors (20 usable on FL) $22-3/4"$ W x $40-3/4"$ H x $16-1/2"$ D28 A Doors (27 usable on FL) $29-1/4"$ W x $40-3/4"$ H x $16-1/2"$ D35 A Doors (34 usable on FL) $35-3/4"$ W x $40-3/4"$ H x $16-1/2"$ D14 B Doors (13 usable on FL) $29-1/4"$ W x $40-3/4"$ H x $16-1/2"$ DGH UNITS - $35-1/4"$ H $29-1/4"$ W x $35-1/4"$ H x $16-1/2"$ D24 A Doors (17 usable on FL) $22-3/4"$ W x $35-1/4"$ H x $16-1/2"$ D30 A Doors (29 usable on FL) $29-1/4"$ W x $35-1/4"$ H x $16-1/2"$ D12 B Doors (11 usable on FL) $29-1/4"$ W x $35-1/4"$ H x $16-1/2"$ DGH UNITS - $29-3/4"$ H $22-3/4"$ W x $29-3/4"$ H x $16-1/2"$ D20 A Doors (19 usable on FL) $22-3/4"$ W x $29-3/4"$ H x $16-1/2"$ D20 A Doors (24 usable on FL) $29-1/4"$ W x $29-3/4"$ H x $16-1/2"$ D25 A Doors (24 usable on FL) $35-3/4"$ W x $29-3/4"$ H x $16-1/2"$ D

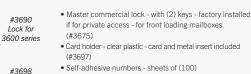


#### STANDARD 4B+ HORIZONTAL MAILBOX OPTIONS



- Lock for 3600 series (#3690-5 - set of (5) #3690 locks)
- Additional keys per lock when ordering (#3698)
- Key blanks box of (50) (#36

99)	



- (#3695)
- 4B+ Master door security retrofit kit (#3696)



Additional kevs

for #3690

<sup>2</sup> Specify - U.S.P.S. access or private access (order #3675 master commercial lock for private access on FL units and PL's)

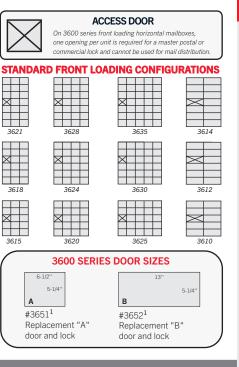
# DOOR AND COMPARTMENT IDENTIFICATION

Each mailbox door includes a 2" W x 5/8" H clear plastic card holder (#3697) to identify the tenant's name and/or box number. Self-adhesive numbers (1-3000 available) are supplied upon request with a standard order. Custom identification systems are available as an option upon request. Label holders (#1070) neatly organize and identify the front/rear of the mailbox compartments and are available as an option upon request.

- Custom engraved placards 2" W x 5/8" H (#3667)
- Custom engraved door regular (door will be solid - no card holder) (#3668)
- · Custom engraved door black filled (door will be solid - no card holder) (#3674)

1 1 6





PHONE LOCKERS

123 123

SALSBURY

123

mai boxes com 1-800-MATL BOX

## Phone 1.800.MAILBOX

## mailboxes.com

